



Gambling Act 2005 Statement of Gambling Principles Review 2022: Summary report

This report was created on Monday 20 December 2021 at 08:39 and includes 1 response.

The activity ran from 19/11/2021 to 17/12/2021.

Contents

| Question 1: What is your name? | 1 |
|-------------------------------------------------------------------------------------------------------------------------------------|--------|
| Name | 1 |
| Question 2: What is your email address? | 1 |
| Email | 1 |
| Question 3: What is your organisation? | 1 |
| Organisation | 1 |
| Question 4: Please give us any comments you wish to make in regard to the draft Statement of Gambling Principles? | 1 |
| Please complete and add any comments here | 1 |
| Question 5: Age: Which age group applies to you? | 2 |
| Age group | 2 |
| Question 6: Sex/Gender: What is your sex? | 3 |
| Gender | 3 |
| Question 7: Disability: Do you have any physical or mental health conditions or illnesses lasting or expected to last for 12 months | s or 3 |
| more? | |
| Physical or mental health conditions | 3 |
| Question 8: Ethnicity: What is your ethnic group? | 4 |
| Ethnicity (White) | 4 |
| Ethnicity (Other White) | 4 |
| Ethnicity (non white) | 4 |
| Ethnicity (Other Non White) | 4 |
| Question 9: Sexual Orientation: What is your Sexual Orientation? | 5 |
| Sexual Orientation | 5 |
| Question 10: Religion: What is your religion or belief? | 5 |
| Religion | 5 |
| Other religion | 6 |

Question 1: What is your name?

Name

There was ${\bf 1}$ response to this part of the question.

Question 2: What is your email address?

Email

There was 1 response to this part of the question.

Question 3: What is your organisation?

Organisation

There was 1 response to this part of the question.

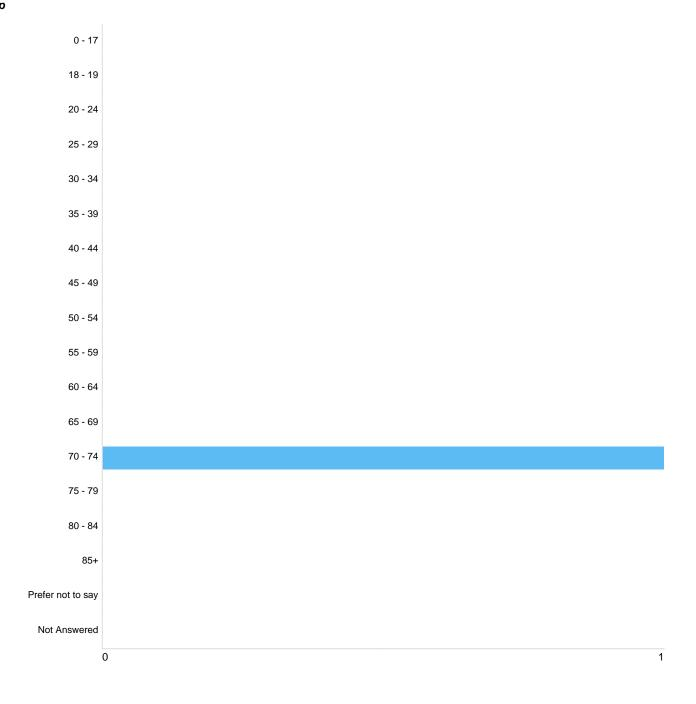
Question 4: Please give us any comments you wish to make in regard to the draft Statement of Gambling Principles?

Please complete and add any comments here

There was 1 response to this part of the question.

Question 5: Age: Which age group applies to you?


Age group



| Option | Total | Percent |
|-------------------|-------|---------|
| 0 - 17 | 0 | 0.00% |
| 18 - 19 | 0 | 0.00% |
| 20 - 24 | 0 | 0.00% |
| 25 - 29 | 0 | 0.00% |
| 30 - 34 | 0 | 0.00% |
| 35 - 39 | 0 | 0.00% |
| 40 - 44 | 0 | 0.00% |
| 45 - 49 | 0 | 0.00% |
| 50 - 54 | 0 | 0.00% |
| 55 - 59 | 0 | 0.00% |
| 60 - 64 | 0 | 0.00% |
| 65 - 69 | 0 | 0.00% |
| 70 - 74 | 1 | 100.00% |
| 75 - 79 | 0 | 0.00% |
| 80 - 84 | 0 | 0.00% |
| 85+ | 0 | 0.00% |
| Prefer not to say | 0 | 0.00% |
| Not Answered | 0 | 0.00% |

Question 6: Sex/Gender: What is your sex?

Gender



| Option | Total | Percent |
|-------------------|-------|---------|
| Male | 1 | 100.00% |
| Female | 0 | 0.00% |
| Prefer not to say | 0 | 0.00% |
| Not Answered | 0 | 0.00% |

Question 7: Disability: Do you have any physical or mental health conditions or illnesses lasting or expected to last for 12 months or more?

Physical or mental health conditions



| Option | Total | Percent |
|-------------------|-------|---------|
| Yes | 0 | 0.00% |
| No | 1 | 100.00% |
| Prefer not to say | 0 | 0.00% |
| Not Answered | 0 | 0.00% |

Question 8: Ethnicity: What is your ethnic group?

Ethnicity (White)



| Option | Total | Percent |
|------------------------------------------------------|-------|---------|
| White: English/Welsh/Scottish/Northern Irish/British | 1 | 100.00% |
| Other White background (please specify) | 0 | 0.00% |
| Not Answered | 0 | 0.00% |

Ethnicity (Other White)

There were ${\bf 0}$ responses to this part of the question.

Ethnicity (non white)



| Option | Total | Percent |
|---------------------------------------|-------|---------|
| Mixed/multiple ethnic groups | 0 | 0.00% |
| Asian/Asian British | 0 | 0.00% |
| Black African/Caribbean/Black British | 0 | 0.00% |
| Other ethnic group (please specify) | 0 | 0.00% |
| Not Answered | 1 | 100.00% |

Ethnicity (Other Non White)

There were ${\bf 0}$ responses to this part of the question.

Question 9: Sexual Orientation: What is your Sexual Orientation?

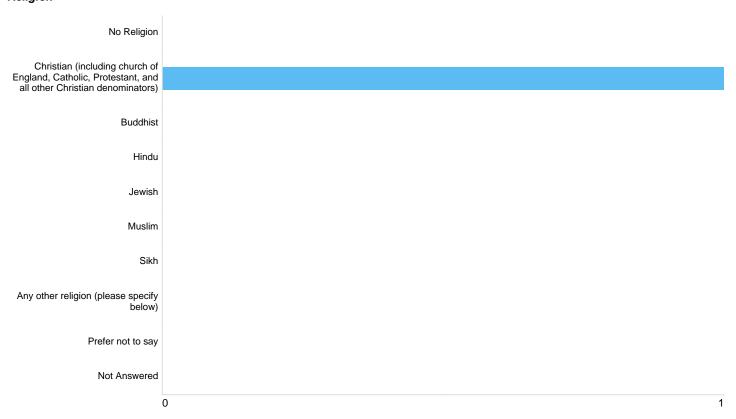
Sexual Orientation



| Option | Total | Percent |
|--------------------------|-------|---------|
| Bisexual | 0 | 0.00% |
| Gay or Lesbian | 0 | 0.00% |
| Heterosexual or Straight | 1 | 100.00% |
| Other | 0 | 0.00% |
| Prefer not to say | 0 | 0.00% |
| Not Answered | 0 | 0.00% |

Question 10: Religion: What is your religion or belief?

Religion



| Option | Total | Percent |
|-----------------------------------------------------------------------------------------------------|-------|---------|
| No Religion | 0 | 0.00% |
| Christian (including church of England, Catholic, Protestant, and all other Christian denominators) | 1 | 100.00% |
| Buddhist | 0 | 0.00% |
| Hindu | 0 | 0.00% |
| Jewish | 0 | 0.00% |
| Muslim | 0 | 0.00% |
| Sikh | 0 | 0.00% |
| Any other religion (please specify below) | 0 | 0.00% |
| Prefer not to say | 0 | 0.00% |
| Not Answered | 0 | 0.00% |

Other religion

There were $\boldsymbol{0}$ responses to this part of the question.